Sir Syed Journal of Education & Social Research

Vol. 6, Issue 2, 2023 (April – June)

ISSN 2706-6525 (online), ISSN 2706-8285 (Print) ISSN 2706-9362 (CD-ROM), ISSN 2706-6525 (ISSN-L)

DOI: https://doi.org/10.36902/sjesr-vol6-iss2-2023(36-49)

SJESR

Sir Syed Journal of Education & Social Research

Comparison to Perceptions of Teachers and Head Teachers about Accountability Measures for Public School Improvement in Punjab

* Sofia Jabeen

** Samaira Zulifqar Ali

*** Dr. Ishra Batool (Corresponding Author)

© © ®

Abstract

Every government faces the pressure of quality and accountability as it has become an international agenda. Countries are shaping their policies according to the interest of stakeholders in globalization and international competition. They plan to establish high-performing school systems. Developed and developing countries are also struggling with this movement to ensure the quality and accountability of schools. Different accountability approaches are in practice. Mixed methods research design opted for using an interview protocol and survey with 2220 participants from public elementary schools. A pragmatic approach selected for reliability, and validity was assured while using a triangulation design. Descriptive statistics and thematic analysis were performed for the analysis of data. It concluded that educational accountability is a challenging job. Data revealed an ambiguity in the roles and responsibilities of different stakeholders, teachers, head teachers, parents, students, and district administration. Assign duties may be clarified, and responsible persons may be considered answerable. Some policies are there, but these are in practice in a different sense. Implementation of policies may be authenticated. When students' achievement is considered the main drive of school effectiveness, and schools are rated accountable for results to nurture positive change. More than achievement in numbers alone is required for quality education, as this can easily be achieved through misreporting. For quality and improvement over time, some prime features like creativity and higher-order thinking skills are mandatory. In different situations, there may be other yardsticks to judge students' personality traits like teamwork, commitment, and emotional adjustment. School teachers and head teachers had recommended replacing test-based accountability with performancebased accountability to amplify student learning and success.

Keywords: Accountability, Quality, Improvement, Autonomy, Decision Making **Introduction**

Accountability is an obligation to answer about the assigned responsibilities. It is vital for sustained human relations. It has an institutional rationale to provide a system based on clearly defined measures. The Canadian Oxford Dictionary states that accountability is a substitute for responsibility, which is" required accounting for one's conduct." Accountability operates within an institute to support a rationalized system based on well-defined measures, consideration, consequences, relevance, and coherence in education (Abdalla, 2023; Blankenberger & Williams, 2020; Alexander, 2000). Educational accountability is a necessary feature of public education and supports the public's remaining in the system (Deeds & Depaoli, 2017).

In Pakistan, with the promulgation of the Punjab School Reform Roadmap (PSRR), strict accountability measures for achieving defined targets exist. It is based on Barber's theory of "deliverology" (service delivery unit), a British educationist at Mckinsey and representative of DFID. The theory emphasizes that making specific goals, regular monitoring, and accountability-based performance helps schools perform better. According to this theory, reforms are driven by data collected through monitoring and evaluation. The main areas of the PSRR were access, governance, and quality, with other sub-indicators, which were revised from time to time (Flores et al., 2023; Batool et al., 2021; OECD, 2018).

Data was collected by Monitoring and Evaluation Assistants (MEA) monthly from each school. Monthly and quarterly data was compiled at Programme Monitoring and Implementation Unit

^{*} SED Punjab, Pindi Bhattian, District Hafizabad Email: sofiasajid2@gmail.com

^{**} SED Punjab, Pindi Bhattian, District Hafizabad Email: samairazulfiqaral@gmail.com

^{***} SED Punjab, Pindi Bhattian, District Hafizabad Email: missbatool4@gmail.com

(PMIU) in association with the Punjab Information and Technology Board (PITB), and the ranking of districts was made according to scores they achieved viz-a-viz their performance (Ehren et al., 2020). Incentives of two-month salary were provided to Deputy Commissioners (DC) and Chief Executive Officer (CEO) of best-performing districts, and letters of displeasure were issued to low-performing districts. In some cases, strict legal procedure was started against low-performing schools. Identified issues require immediate solutions by educational managers. MEAs were reporting assistants (Shah & Khan, 2021; Riaz & Sultan, 2017). On the other hand, educational supervisors (including AEO up to CEO-E) were responsible for schools' good or bad performance (Batool et al., 2022; 2023).

Problem Statement

The accountability system is built on monitoring and information systems, which inform decision-making. The accountability component of monitoring and evaluation directly relates to the management capacity performing this assignment. In addition to collecting data about school facilities, measuring the learning level of students is another salient feature with the lens of accountability. Moreover, the transparency of data is another great challenge. The research aimed to find who is accountable for what and whether 'the one had the capacity and autonomy for decision-making or not? Whether the data is reliable, based on which accountability is fixed and consequences are awarded. Moreover, how much is it contributing to quality education and school improvement?

Research Objectives

Following research objectives guided the study.

- 1. How is accountability fixed for achieving school improvement?
- 2. Which accountability approaches are in practice in public schools of Punjab?
- 3. What are the gaps in carrying out school accountability?

Research Questions

The following questions were raised to collect the desired information.

- 1.1 Who is accountable for what in achieving school targets?
- 1.2 What are the differences in the perceptions of stakeholders about accountability measures?
- 2.1 Which accountability approaches are in practice for school improvement?
- 3.1 Whether schools supported with autonomy necessary for accountability? If not, why?
- 3.2 Whether accountability measures enhance school improvement? If not, what would be the repercussions?

Literature Review

Reforms in global networks are advocated by those who advocate policy. This includes traditional organizations (e.g., World Bank & OECD) and technical, commercial, and academic tycoons (e.g., Mckinesy). They collect data from the wide-ranging numerical assessment from international crosstests like "PISA &TIMSS." The countries showing good results are labelled 'superclass (OECD, 2018). These world-class systems lead underperforming countries and provide them with a baseline to achieve targets. They offer their consultancy and support to the educational challenges of other countries. However, this concept has been criticized by several researchers (Gunter, 2023 Irons et al., 2007; Muller, 2022). Birdsall (2018) highlighted feeble conceptual and mechanical shortfalls in rationality and authenticity to mirror the quality of national education systems.

The reliability and validity of measurement tools are also mandatory for the transparency of assessment scores. This serves as the basis for student learning and decision-making in the future. Judging the performance of the school is a challenging job (Brown & Harris, 2009). Different countries introduced their compensation system, positive inducements to add student achievements, and different punishments or intervention strategies for low-performing schools (Ravitch et al., 2022).

Different approaches are in progress to judge the performance. External inspection is a very popular approach to measuring school performance. It is also considered a general approach to government control of schools. While in some countries, self-evaluation is also legalized (Levatino et al., 2023; Wang, 2022; Gunzenhauser & Hyde, 2007). Portz (2023) described two inspection types: "hard and soft." Self-evaluation is a type of soft governance that operates for school improvement. Different agents provide advice and a platform to evaluate school progress. Hard governance is based on target setting, and progress and improvement are checked through inspection. Performance is ranked in the form of graphs and tables. Based on data, sanctions or interventions are awarded (Meyer et al., 2023).

Different accountability approaches are in practice, which are under the:

Standards-Based Accountability

Standards-based Accountability (SBA) is a proposition to quantify and instigate school performance by attaching results to student scores in achievement tests (Camphuijsen & Parcerisa, 2023). The U.S. is the most proponent of this approach and adopted it to foster school improvement. Standards are set, and content is outlined according to criteria to master students in specific grade levels to promote higher levels and career-building (Tsang, et al., 2023).

Test-Based Accountability Approach

Advocates of this approach claim that it increases educational achievement. They make teachers and students accountable. It is very popular in the USA. (Hinnant-Crawford, 2023; Chakrabarti & Schwartz, 2013; Brown & Harris, 2009). It is opposed as it increases pressure only to pass and achieve numbers. The opponents must be convinced that students are learning and teachers are teaching effectively. Toth & Csapo, (2022) supported that change can be effective with pressure and support.

Performance-Based Accountability Approach

When students' achievement is regarded as the main tool of school effectiveness, and schools are rated accountable for results, this process is labelled performance-based accountability (Embse et al., 2017). Performance-based accountability (PBA) aims to nurture school change to amplify student learning and success. It claims that more than achievement in numbers is needed for such a calculation. No test can examine everything we desire students to learn. Some prime features, like creativity and higher-order thinking skills, cannot be measured only by large-scale paper-pencil testing (Taylor, 2023; Trujillo & Woulfin, 2014; Srikantaiah, 2009).

Professional Accountability Approach

The professional accountability approach emerged in response to the bureaucratic accountability approach, the more profound claim teaching is a basic attribute of students' learning (Trinidad, 2023). The best results are only achieved by imposing rules and regulations. Their sole aim should be to align the activities according to student needs with a high sense of commitment and professionalism to achieve quality outcomes (Sutherland,2022; Sorat et al., 2022). Autonomy and competency in decision-making are the chief wanted leadership skills, as accountability mechanisms empower teachers in taking decisions at the school level. At the same time, the latter initiates mentoring, supervision, and hiring of teachers. It will also increase teachers' and school principals' motivation and commitment levels. Making someone accountable does not add anything positive (Mentini & Levatino, 2023; Portz & Beauchamp, 2022; Loeb & Byun, 2019).

Research Design

A pragmatist approach was adopted in this research design. Mixed methods research design was used. Smith (2014) labelled mixed-methods design as the cover term that advocates qualitative and quantitative data collection procedures.

The explanatory sequential design was applied in the research under study to examine the perceived value of mixed methods research for school improvement keeping in view accountability measures. In the first phase, a survey was conducted with 2220 participants (1000 HTs & 1220 teachers) from elementary schools in Punjab. Then, in the second phase, interviews were conducted with a small subsample of teachers and head teachers (18 teachers & 17 HTs=35) to explain quantitative results. Thus, the two data sets guided the researcher to reflect on the gaps with adequate breadth and depth.

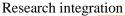
Fig.1

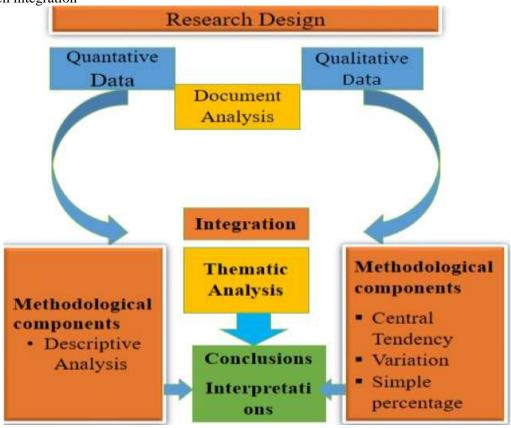
Quantitative Data & Analysis

| Compared | C

Multi-stage sampling technique design was applied for the survey, including 1000 HTs and 1220 teachers, as the purpose was to select samples that were present in specific geographical areas (Sahlgren, 2023; Parcerisa et al., 2022). For interviews, a purposive sampling technique was used to select HTs. These participants were carefully selected from the survey participants based on their willingness to share their experiences with the researcher. The research phenomenon was set in a

naturalistic paradigm; hence, reliability was a big challenge, as predicted (Rezai-Rashti et al., 2023). This challenge was addressed using a mixed-methods strategy and pragmatic approach in formulating the research (Portz, 2023; Luo et al., 2022). Segal (2022) defined reliability as the dependability of the research. While validity was assured using "triangulation design," as advocated by Creswell, 2013 & Clark, 2008. Documents were used as a secondary data source where the motive was triangulation. The documents were collected as supplementary data to expose the reality and expand more profound insight into the situation. Mallory (2023) mentioned the use of documents as similar to interviews. Documents collected and analyzed in this study include the "National Education Policy, 2009, Article 25-A, The Punjab Free and Compulsory Education Act, 2014, working papers of Punjab School Reform Roadmap, and Dastural al Amal". The survey, interviews and document analysis were used as data collection tools for the participation of a maximum number of people with diverse characteristics. According to the PSRR ranking on which accountability was fixed, the questionnaire was based on eight leading questions. The interview protocol was also based on eight questions. Document analysis was used to clarify legal procedures for fixing accountability measures. Simple frequency formula was applied for descriptive statistics, while thematic analysis was used for interviews and documents. Fig. 2





ResultsTable. 1
Comparison of Responsibility for 100% Attendance of Students

| | Responses of teachers | | Responses | of HT | |
|----------------|-----------------------|-------|-----------|-------|--|
| | F | % | F | % | |
| AEO/Department | 12 | 1 | 6 | 1 | |
| Students | 17 | 1 | 42 | 3 | |
| Parents | 688 | 56 | 287 | 29 | |
| Teachers | 200 | 16 | 188 | 19 | |
| HT | 303 | 25 | 477 | 48 | |
| Total | 1220 | 100.0 | 1000 | 100.0 | |

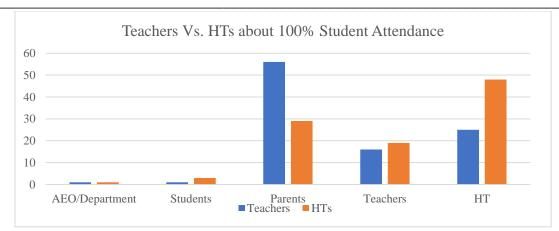


Fig.3 Attribution of Responsibility for 100% of Students' Attendance

Data shown in Table 1 and Fig 3 compared the responsibility attribution for 100% attendance of students by schoolteachers and HTs. It is noticed that both teachers and HTs hold parents responsible for student attendance. HTs claimed to be more responsible for 100% student attendance than their teachers; the same was the teachers' response. Students themselves or district management were not responsible for 100% attendance either by teachers or HTs.

Responsibility for the Dropout of Students in School

| | Responses | of Teachers | Responses | of HT |
|----------------|-----------|-------------|-----------|-------|
| | F | % | f | % |
| AEO/Department | 11 | 1 | 6 | 1 |
| Students | 31 | 2 | 45 | 3 |
| Parents | 881 | 72 | 524 | 52 |
| Teachers | 157 | 13 | 133 | 13 |
| HT | 140 | 12 | 292 | 29 |
| Total | 1220 | 100.0 | 1000 | 100.0 |

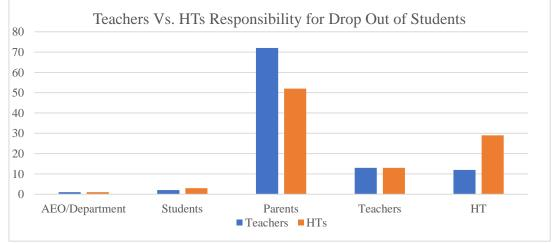


Fig.4 Attribution of Responsibility for the Drop Out of Students in School

Data shown in Table 2 and Fig 4 compared the attribution of responsibility for students' dropout by school teachers and HTs. It was noticed that both teachers and HTs hold parents responsible for student dropout. Next, parents, teachers, and HTs hold themselves equally responsible for student dropout. Students themselves or district management were not responsible for 100% attendance either by teachers or HTs.

Table. 3
Responsibility for Ensuring the Cleanliness of the School

| | Responses of Teachers | | Respons | es of HT | |
|----------|-----------------------|----|---------|----------|--|
| | f | % | F | % | |
| AEO/Dep. | 4 | .3 | 12 | 1 | |
| Students | 1 | .1 | 34 | 3 | |

| Sweeper | 262 | 22 | 205 | 21 | |
|----------|------|-------|------|-------|--|
| Teachers | 101 | 8 | 49 | 5 | |
| HT | 852 | 70 | 700 | 70 | |
| Total | 1220 | 100.0 | 1000 | 100.0 | |

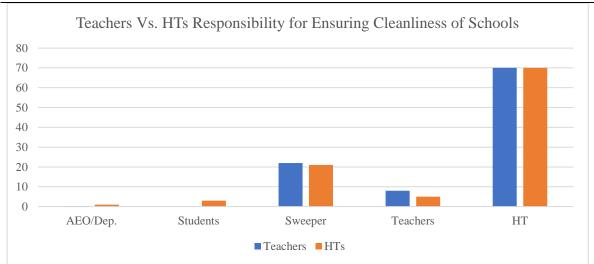


Fig. 5 Attribution of Responsibility for Ensuring Cleanliness of School

Data shown in Table 3 and Fig. 5 compared the attribution of responsibility for ensuring the cleanliness of the school by school teachers and HTs. It was noticed that both teachers and HTs hold HTs responsible for ensuring school cleanliness. HTs and teachers also hold the sweeper responsible for ensuring the cleanliness of the school. However, some teachers hold themselves more responsible than HTs for cleanliness. Students themselves or district management were not rendered responsible for school cleanliness either by teachers or HTs.

Table. 4
Responsibility for the Best Results -100% Rate of the Students

| | Responses of | Teachers | Responses | of HT |
|----------------|--------------|----------|-----------|-------|
| | F | % | f | % |
| AEO/Department | 1 | .1 | 4 | 1 |
| Students | 36 | 3 | 24 | 2 |
| Parents | 84 | 7 | 27 | 3 |
| Teachers | 904 | 74 | 435 | 43 |
| HT | 195 | 16 | 510 | 51 |
| Total | 1220 | 100.0 | 1000 | 100.0 |

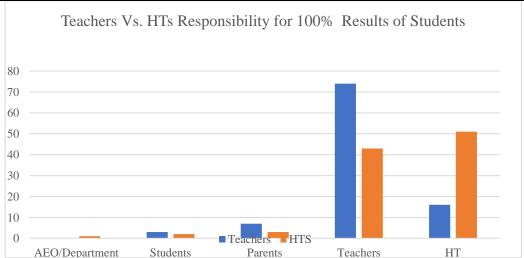


Fig. 6 Attribution of Responsibility for Best-Results 100% Rate of Students

Data shown in Table 4 and Fig. 6 compared the attribution of responsibility for ensuring the best results and 100% pass rate of students by school teachers and HTs. It was noticed that both teachers hold themselves more responsible for the 100 pass results of students, and HTs hold HTs

responsible for ensuring school cleanliness. HTs also took self-responsibility for the best student results in the LND assessment. Data reflected that teachers and HTs considered themselves equally responsible for the best student results in the LND assessment; however, teachers were more responsible than HTs. Both HTs and teachers also hold the sweeper responsible for ensuring school cleanliness.

Table. 5
Responsibility for Low Attendance of Students in School

| | Responses of Teachers | | Responses of HT | |
|----------------|-----------------------|-----|-----------------|-----|
| | f | % | f | % |
| AEO/Department | 62 | 5 | 49 | 5 |
| Students | 864 | 71 | 363 | 37 |
| Parents | 148 | 12 | 254 | 25 |
| Teachers | 146 | 12 | 334 | 33 |
| HT | 0 | 0 | 0 | 0 |
| Total | 1220 | 100 | 1000 | 100 |

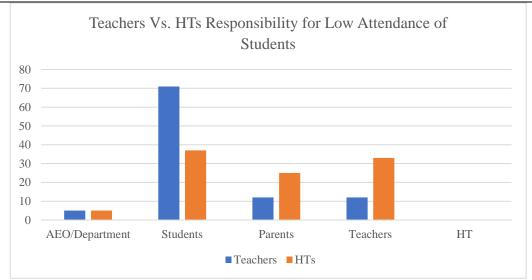


Fig. 7 Attribution of Responsibility for Low Attendance of Students

Data shown in Table 5 and Fig. 7 compared the attribution of responsibility for the low attendance rate of students by school teachers and HTs. It is noticed that teachers hold students more responsible for the low attendance of students, while HTs fix this responsibility on students, parents, and teachers equally. Here teachers and HTs need to accept this responsibility. District management was attributed very less responsibility regarding low attendance of students either by teachers or HTs. Table 6

Responsibility for In-complete/ Dirty Uniforms of Students

| | Responses of Teachers | | Responses of | of HT |
|----------------|-----------------------|-------|--------------|-------|
| | f | % | F | % |
| AEO/Department | 2 | .2 | 0 | 0 |
| Students | 13 | 1 | 25 | 3 |
| Parents | 1017 | 83 | 694 | 69 |
| Teachers | 91 | 8 | 25 | 3 |
| HT | 97 | 8 | 64 | 6 |
| Total | 1220 | 100.0 | 1000 | 100.0 |

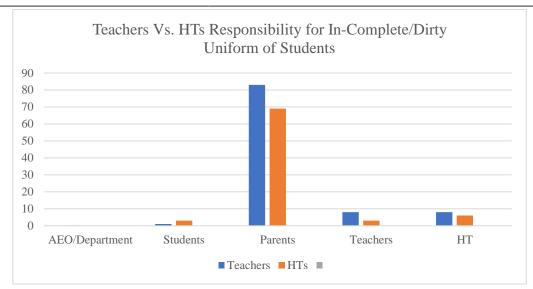


Fig. 8 Attribution of Responsibility for In-complete/Dirty Uniform of Students

Data shown in Table 6 and Fig. 8 compared the attribution of responsibility for the incomplete and dirty uniforms of students by school teachers and HTs. It was noticed that teachers and HTs hold parents responsible for students' incomplete/dirty uniforms. Very less responsibility was attributed to the department regarding the low dirty uniform of students by teachers or HTs. Table, 7

Responsibility for Providing Resources for the Construction of Classrooms, and Toilets

| | Responses of Teachers | | Responses | of HT |
|----------------|-----------------------|-------|-----------|-------|
| | f | % | f | % |
| AEO/Department | 1167 | 96 | 766 | 77 |
| SMC | 23 | 1 | 91 | 10 |
| Parents | 0 | 0 | 0 | 0 |
| Teachers | 0 | 0 | 10 | 1 |
| HT | 30 | 3 | 133 | 13 |
| Total | 1220 | 100.0 | 1000 | 100.0 |

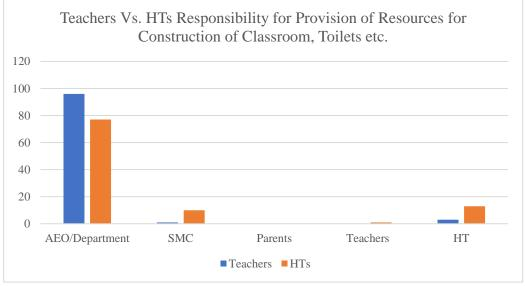


Fig. 9 Responsibility for Providing Resources for the Construction of Classrooms, Toilets

Data shown in Table 7 and Fig. 9 compared the attribution of responsibility for providing resources for constructing classrooms and toilets for the incomplete and dirty uniforms of students by school teachers and HTs. It was noticed that both teachers and HTs hold department/district management responsible for providing resources for constructing classrooms and toilets. Some teachers hold headteachers responsible, while others hold SMC responsible. Parents have not attributed any responsibility regarding providing resources for construction either by teachers or HTs.

| Table. 8 | | | |
|-----------------|------|-----|--|
| LND Results | f | % | |
| Good | 847 | 85 | |
| Average | 153 | 15 | |
| Average Poor | 0 | 0 | |
| Total | 1000 | 100 | |

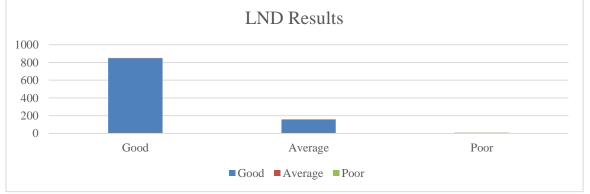


Fig. 10 Comparison of LND Scores

Data reflected that 85% of schools out of which 1000 were showing good results while others were ranked in average or poor.

Thematic Analysis of Data

Thematic analysis is an napproach used in qualitative analysis to represent themes and classifications. It embellishes the data in detail via interpretations, as Mifsud (2023) mentioned. It provides elements to systematically associate the frequency of themes according to research questions. The main purpose of qualitative research is to come across diverse perspectives of different people in different contexts. Thematic analysis bestowed an opportunity to comprehend the depth of any issue in detail (Kraft et al., 2020; Hayes & Trexler, (2016).

Thematic analysis is a flexible and prolific research approach that fruitfully deals with the complex nature of data (Creswell & Clark,2018). Especially where synthesis is required, the six-stage approach is beneficial for data collection processes and analysis. This phased-in approach grants the needed flexibility, intricacy and formulation for researchers to check systematically and transcribe fully from the qualitative data (Levatino, et al., 2023; Falabella, 2021; Ehren & Bachmann, 2020). Different researchers presented the precise, six-stage data collection and thematic analysis process as given in the table (Geletu & Mihiretie, 2023; Hamiltonet al.,2013; Diamond, 2012). Table. 9

The Six-Stage Thematic Data Analysis Process

| The six | -stage data collection and analysis | Procedure adopted |
|---------|---|--|
| 1. | Collection the data | Referred to all recorded data and written notes during |
| | | interviews |
| 2. | Engage with the data | Data was familiarized by reading and re-reading text |
| | | files, and reflection notes were prepared to keep in |
| | | view the research questions. |
| 3. | Code the extracts from the data. | Initial codes were generated and labelled to nominate |
| | | meaningful segments according to research questions. |
| 4. | Generate the code categories from codes. | Categories were generated to condense the data. |
| | | Categories were named to reflect the data. |
| 5. | 1 | Data were reduced and consolidated. The themes |
| | categorized coded extracts | developed were coherent and meaningful concerning |
| | | existing literature. |
| 6. | Contextualize and represent the findings. | Vivid data extracts and analytical narratives were |
| | | weaved together to inform findings. |

Keeping in view the above process following themes emerged from the qualitative data: Lack of autonomy in decision-making, Non-professional monitoring persons, accountability for the things for which HTs are not legally authorized and threats of achieving low test scores.

Lack of autonomy in decision making

Most of the HTs opined that they were not bestowed with legal authority. Even in small administrative work, e.g., using funds for purchasing items according to need. The hiring of sweepers etc. In promotion, demotion of students, hiring and firing of teachers etc. This authority becomes even worse in the case of primary schools, where there is no designated post for the head. The senior one is nominated as HT. The authority of teachers is limited to teaching only, and they cannot decide about the promotion or demotion of students. They have to promote all students at every cost. Teachers must refrain from striking off any students' names from class despite serious indiscipline, as this will cause a low retention rate of students. They did not have any authority to design any specific curriculum according to the need and context of the area. They had to follow the Taleemi Calendar (document about the course outline of classes) at any cost and finish it for the final assessment.

One of the teachers opined

"As teachers, we are supposed to achieve the 100% attendance target; if a student is not wearing the uniform, we are responsible if anyone is migrating and leaving the school. We are answerable if the LND result of any student is poor. Nevertheless, we do not have any resources nor authority to plan any strategies for the betterment of our students."

Non-professional monitoring persons

Counselling and mentoring were outside our education system. Teachers were issued with show-cause notices. Someone else is there to guide them. They just want a compliance report at any cost. Both teachers and head teachers reported that their queries always remained unexplained.

Threats of low test scores

Teachers were always afraid due to the low achievement scores of students. Sometimes they use unfair means to show good results.

One of the headteachers opined,

"We are always threatened that action will be taken against us according to PEEDA (Punjab Employees Efficiency and Discipline Act 2007) if students achieve low scores on monthly assessment of LND test. The word PEEDA had become a teasing word for us."

Findings

- The thematic analysis reflected that only teachers and HTs were issued show-cause notices for not achieving the targets. While incentives for good performance were provided to district administration (CEO & DC).
- Descriptive analysis showed that stakeholders' perceptions of accountability mismatch do not complement each other. Results show that head teachers were more liable to claim self-responsibility in school affairs, whereas teachers were reluctant and shifted the responsibility either to head teachers or parents.
- Parents in the public sector were also reluctant to accept responsibility.
- Roadmap ranking of districts and schools reflected that the standard-based accountability
 approach is in practice, while LND assessment scores and fixing consequences based on
 scores reflected that Test Bases Accountability Approach is also in practice in our public
 sector schools.
- Accountability measures which were in practice needed to be added in quality. These were
 effective only for achieving short-term objectives. Cosmetic changes erode over time if
 without achieving real objectives.

Conclusions

Punishment is the main strategy. The district administration is responsible, implementation is the responsibility of HTs & teachers, and parents are also responsible.

There needed to be more differences in reported data and empirical analysis of responses. Fictitious records were maintained to avoid inquiries and letters of displeasure according to thematic analysis. Schools had achieved good LND results, but quality education still needed to be completed. It was concluded that test-based and standards-based accountability were practised in our school system. Accountability is effective only when coupled with autonomy and decision-making; otherwise, it leads only to producing fictitious data to avoid consequences. Accountability measures could have been more effective for change and sustainability. Roles and responsibilities may be clearly stated to avoid ambiguities. Only those persons should be held accountable who had autonomy in decision making.

Discussion

As a leader in school improvement, the headteacher faces accountability demands, and how those pressures are processed and responded to shapes how they are experienced by the students (Datnow, 2022; Cochran-Smith, 2021). It was also mentioned in social learning theory, as put out by Bandura (2001), that humans construct experiences depending on external settings, and those beliefs within the individual influence behavior (Camphuijsen & Parcerisa, 2023; Nazar & Chaudhry, 2017). This means that humans are ultimately in control of their own lives. With the concept of human agency, we can ask how people might best generate and process actions and experiences to meet their goals. Adaptation is encouraged by the agency and behaviour modification to satisfy mandatory school improvement programs or settings favourable to the individual (Bandura, 1977, 1986, 1994, 2001). Increased motivation may change teaching-learning practices, improving student achievement and no more holding them "test-taking robots" (Levatino et al., 2023). With motivation, this accountability can be coupled with a sense of responsibility. Research findings highlighted that only accountability is not putting any value addition. Research findings align with (Levinson, 201; Nasrullah et al., 2020) who observed that autonomy in decision-making enhances motivation with a sense of ownership, as also advocated by various researchers (Silseth et al., 2022; Darling-Hammond, 2020; Alexander, 2000).

Future Implications

Data revealed an ambiguity in the roles and responsibilities of different stakeholders, teachers, head teachers, parents, students, and district administration. There may be clear clarification for fixing responsibility and who is responsible for what?

Assign duties may be clarified, and responsible persons may be considered answerable. Some policies are there, but these are in practice in a different sense. Implementation of policies may be authenticated.

Research findings suggested a demand for quality improvements in overall student achievement. School teachers and head teachers had recommended replacing test-based accountability with performance-based accountability. When students' achievement is considered the main driver of school effectiveness, and schools are rated accountable for results, this process is labelled performance-based accountability (Wang, 2022). Performance-based accountability (PBA) aims to nurture school change to amplify student learning and success. It claims that more than achievement in numbers alone is needed for such a target to be easily achievable through misreporting. No test can examine everything we desire students to learn. Some prime features, like creativity and higher-order thinking skills, cannot be measured only by large-scale paper-pencil testing. There may be some yardsticks to judge students' personality traits like teamwork, commitment, and emotional adjustment in different situations.

References

- Batool, I., Arif, S., & Nadeem, M. (2021). Effectiveness of leadership role in taking accountability measures for school improvement in Punjab. *sjesr*, *4*(1), 493-504.
- Batool, I., Arif, S., Ali, S. Z., & Jabeen, S. (2022). Leadership and management in public schools: Opportunities and challenges faced by school leaders in Punjab. *Journal of Social Sciences Advancement*, *3*(4), 240–249. https://doi.org/10.52223/JSSA22-030407-53
- Batool, I., Jabeen, S., & Ali, S. Z. (2023). Perceived Effectiveness of Leadership Styles for Improvement in Public Schools of Punjab. *Journal of Social Sciences Advancement*, 4(1), 37–45. https://doi.org/10.52223/JSSA23-040106-62
- Birdsall, C. (2018). Performance management in public higher education: Unintended consequences and the implications of organizational diversity. *Public Performance & Management Review*, 41(4), 669-695.
- Blankenberger, B., & Williams, A. M. (2020). COVID and the impact on higher education: The essential role of integrity and accountability. *Administrative Theory & Praxis*, 42(3), 404-423.
- Brown, G. T., & Harris, L. R. (2009). Unintended consequences of using tests to improve learning: How improvement-oriented resources heighten conceptions of assessment as school accountability. *Journal of MultiDisciplinary Evaluation*, 6(12), 68-91.
- Camphuijsen, M. K., & Parcerisa, L. (2023). Teachers' beliefs about standardised testing and test-based accountability: Comparing the perceptions and experiences of teachers in Chile and Norway. *European Journal of Education*.

- Chakrabarti, R., & Schwartz, N. (2013). Unintended consequences of school accountability policies: Evidence from Florida and implications for New York. *Economic Policy Review*, 19(1).
- Clark, V. L. P. (2008). The mixed methods reader. Sage.
- Cochran-Smith, M. (2021). Rethinking teacher education: The trouble with accountability. *Oxford Review of Education*, 47(1), 8-24.
- Creswell, J. W. (2013). Qualitative inquiry and research design (3rd ed.). Thousand Oaks, CA: Sage Publications.
- Creswell, J. W., & Plano Clark, V. L. (2018). *Designing and Conducting Mixed Methods Research* (3rd ed.). Sage Publications.
- Darling-Hammond, L. (2020). Accountability in teacher education. *Action in teacher Education*, 42(1), 60-71.
- Datnow, A., Weddle, H., & Lockton, M. (2022). Teachers' Use of Evidence to Inform Practice: Examining Cohesion, Regulation, and Accountability in California. In *The Emerald handbook of evidence-informed practice in education* (pp. 35-45). Emerald Publishing Limited.
- Deeds, C., & DePaoli, J. (2017, November). Measuring Success: Accountability for Alternative Education. Policy Brief. In *American Youth Policy Forum*. American Youth Policy Forum. 1836 Jefferson Place NW, Washington, DC 20036.
- Diamond, J. B. (2012). Accountability policy, school organization, and classroom practice: Partial recoupling and educational opportunity. *Education and Urban Society*, 44(2), 151-182.
- Ehren, M., & Bachmann, R. (2020). Accountability to build school and system improvement capacity. In *Trust, accountability and capacity in education system reform* (pp. 102-123). Routledge.
- Ehren, M., Paterson, A., & Baxter, J. (2020). Accountability and trust: Two sides of the same coin?. *Journal of Educational Change*, 21, 183-213.
- Falabella, A. (2021). The seduction of hyper-surveillance: Standards, testing, and accountability. *Educational Administration Quarterly*, *57*(1), 113-142.
- Flores, N., Garcia, E. S., & Edgerton, A. (2023). Authority over power in English learner accountability policies: Maintaining a national role within a context of local control. *Education Policy Analysis Archives*, 31.
- Geletu, G. M., & Mihiretie, D. M. (2023). Professional accountability and responsibility of learning communities of practice in professional development versus curriculum practice in classrooms: Possibilities and pathways. *International Journal of Educational Research Open*, 4, 100223.
- Gunter, H. M. (2023). Critical education policy studies. In *A Political Sociology of Education Policy* (pp. 128-144). Policy Press.
- Gunzenhauser, M. G., & Hyde, A. M. (2007). What is the value of public school accountability?. *Educational Theory*, *57*(4), 489-507.
- Hamilton, L. S., Schwartz, H. L., Stecher, B. M., & Steele, J. L. (2013). Improving accountability through expanded measures of performance. *Journal of Educational Administration*, *51*(4), 453-475.
- Hayes, K. N., & Trexler, C. J. (2016). Testing predictors of instructional practice in elementary science education: The significant role of accountability. *Science Education*, 100(2), 266-289.
- Hinnant-Crawford, B. N. (2023). Legislating instruction in urban schools: Unintended consequences of accountability policy on teacher-reported classroom goal structures. *Urban Education*, 58(1), 3-35.
- Irons, E. J., Carlson, N. L., Lowery-Moore, H., & Farrow, V. R. (2007). Standards and Accountability Implementation, Why, How, Where: Teachers' Perceptions. *Journal of Educational Research & Policy Studies*, 7(2), 1-19.
- Kraft, M. A., Brunner, E. J., Dougherty, S. M., & Schwegman, D. J. (2020). Teacher accountability reforms and the supply and quality of new teachers. *Journal of Public Economics*, 188, 104212.
- Levatino, A., Parcerisa, L., & Verger, A. (2023). Understanding the Stakes: The Influence of Accountability Policy Options on Teachers' Responses. *Educational Policy*, 08959048221142048.
- Levinson, M. (2011). Democracy, accountability, and education. *Theory and Research in Education*, 9(2), 125-144.

- Loeb, S., & Byun, E. (2019). Testing, accountability, and school improvement. *The ANNALS of the American Academy of Political and Social Science*, 683(1), 94-109.
- Luo, J., Wang, M., & Yu, S. (2022). Exploring the factors influencing teachers' instructional data use with electronic data systems. *Computers & Education*, 191, 104631.
- Mallory, S. L. (2023). ACCOUNTABILITY: WHAT IT IS AND WHY IT MATTERS. The Handbook of Student Affairs Administration, 97.
- Mentini, L., & Levatino, A. (2023). A "three-legged model":(De) constructing school autonomy, accountability, and innovation in the Italian National Evaluation System. *European Educational Research Journal*, 14749041221148280.
- Meyer, F., Bendikson, L., & Le Fevre, D. M. (2023). Leading school improvement through goal-setting: Evidence from New Zealand schools. *Educational Management Administration & Leadership*, 51(2), 365-383.
- Mifsud, D. (2023). Rethinking the concept of teacher education: a problematization and critique of current policies and practices. In *Teacher Education as an Ongoing Professional Trajectory: Implications for Policy and Practice* (pp. 1-23). Cham: Springer International Publishing.
- Muller, S. M. (2022). From Accountability to Managerialism and Incentives. In *The Incentivised University: Scientific Revolutions, Policies, Consequences* (pp. 95-112). Cham: Springer International Publishing.
- Nazar, R., & Chaudhry, I. S. (2017). The return on investment for education in Pakistan. *Pakistan Journal of Commerce and Social Sciences (PJCSS)*, 11(3), 1069-1083.
- OECD. (2018). Equity in education: Breaking down barriers to social mobility. OECD Publishing.
- Parcerisa, L., Verger, A., & Browes, N. (2022). Teacher Autonomy in the Age of Performance-Based Accountability: A Review Based on Teaching Profession Regulatory Models (2017-2020). *Education Policy Analysis Archives*, 30(100).
- Portz, J. (2023). Educational Accountability and American Federalism: Moving Beyond a Test-based Approach. Taylor & Francis.
- Portz, J., & Beauchamp, N. (2022). Educational accountability and state ESSA plans. *Educational Policy*, 36(3), 717-747.
- Ravitch, D., Forte, D., Moss, P., & Reville, P. (2022). Policy Dialogue: Twenty Years of Test-Based Accountability. *History of Education Quarterly*, 62(3), 337-352.
- Rezai-Rashti, G. M., & Segeren, A. (2023). The game of accountability: perspectives of urban school leaders on standardized testing in Ontario and British Columbia, Canada. *International Journal of Leadership in Education*, 26(2), 260-277.
- Riaz, N., & Sultan, S. (2017). What is under the layer: leadership practices of public school headteachers in Pakistan. *FWU Journal of Social Sciences*, *11*(2), 201-213.
- Sahlgren, O. (2023). The politics and reciprocal (re) configuration of accountability and fairness in data-driven education. *Learning, Media and Technology*, 48(1), 95-108.
- Segal, A. (2022). When the student is the 'problem' and the teacher is not the solution: Teacher professional identity in an era of accountability and personalized instruction. *Learning*, *Culture and Social Interaction*, 32, 100597.
- Shah, S. R., & Ilyas Khan, M. (2021). The relationship between teacher leadership and students' P\performance at secondary school level in Peshawar, KP, Pakistan. *Pakistan Journal of Educational Research and Evaluation (PJERE)*, 8(2), 32-45.
- Silseth, K., Hontvedt, M., & Mäkitalo, Å. (2022). Teachers' enactment of policy in classrooms: Making students accountable through inscriptions from the curriculum in classroom interactions. *European Journal of Psychology of Education*, 1-22.
- Smith, W. C. (2014). The global transformation toward testing for accountability. *Education Policy Analysis Archives*, 22(116), n116.
- Sorat, Z., & Mohamadi Zenouzagh, Z. (2022). Designing and validating an assessment inventory for online language teacher education accountability. *Education and Information Technologies*, 27(2), 2483-2520.
- Srikantaiah, D. (2009). How State and Federal Accountability Policies Have Influenced Curriculum and Instruction in Three States: Common Findings from Rhode Island, Illinois, and Washington. *Center on Education Policy*.

- Sutherland, D. H. (2022). School board sensemaking of federal and state accountability policies. *Educational Policy*, *36*(5), 981-1010.
- Taylor, L. A. (2023). "If I was better at managing all this": The role of neoliberal logic in framing one teacher's narratives about accountability. *Teaching and Teacher Education*, *121*, 103944.
- Tóth, E., & Csapó, B. (2022). Teachers' beliefs about assessment and accountability. *Educational Assessment, Evaluation and Accountability*, 1-23.
- Trinidad, J. E. (2023). Meaning-Making, Negotiation, and Change in School Accountability, Or What Sociology Can Offer Policy Studies. *Sociological Inquiry*, *93*(1), 153-178.
- Trujillo, T. M., & Woulfin, S. L. (2014). Equity-oriented reform amid standards-based accountability: A qualitative comparative analysis of an intermediary's instructional practices. *American Educational Research Journal*, 51(2), 253-293.
- Tsang, K. K., Zhang, W., Teng, Y., & Song, H. (2023). Validating the Chinese Version of the Personal Accountability Measure for Assessing Teachers' Perceptions and Experiences of Teacher Accountability in China. *Behavioral Sciences*, 13(2), 145.
- Von der Embse, N. P., Schoemann, A. M., Kilgus, S. P., Wicoff, M., & Bowler, M. (2017). The influence of test-based accountability policies on teacher stress and instructional practices: A moderated mediation model. *Educational Psychology*, *37*(3), 312-331.
- Wang, K. (2022). Test-Based Accountability: Can Testing Children Tell Us Anything Significant About The Performance Of Schools?. *Environment & Ecosystem Science (EES)*, 5(2), 61-66.